PRODIAMINE GROUP 3 HERBICIDE

PULL HERE TO OPEN

# **Resolute<sup>®</sup> 4FL**

# HERBICIDE

For selective preemergence control of grass and broadleaf weeds in:

- established turfgrasses (excluding golf course putting greens), lawns, and sod nurseries
- container, field-grown, and landscape ornamentals
- established perennial and wildflower plantings
- Christmas tree farms

#### Active Ingredient:

Prodiamine*	40.7%
Other Ingredients:	59.3%
Total:	100.0%

\*CAS No. 29091-21-2

Resolute 4FL contains 4 pounds active ingredient per gallon.

### KEEP OUT OF REACH OF CHILDREN. **CAUTION**

See additional precautionary statements and directions for use inside booklet.

EPA Reg. No. 100-1139 EPA Est. 70815-GA-002

Product of India Formulated in the USA

SCP 1139B-L1C 0121 4134779

**1 gallon** Net Contents

FIRST AID		
If swallowed	<ul> <li>Call a poison control center or doctor immediately for treatment advice.</li> <li>Have person sip a glass of water if able to swallow.</li> <li>Do not induce vomiting unless told to do so by a poison control center or doctor.</li> <li>Do not give anything by mouth to an unconscious or convulsing person.</li> </ul>	
If in eyes	<ul> <li>Hold eye open and rinse slowly and gently with water for 15-20 minutes.</li> <li>Remove contact lenses, if present, after the first 5 minutes, then continue rinsing eye.</li> <li>Call a poison control center or doctor for treatment advice.</li> </ul>	
If inhaled	<ul> <li>Move person to fresh air.</li> <li>If person is not breathing, call 911 or an ambulance, then give artificial respiration, preferably mouth-to-mouth, if possible.</li> <li>Call a poison control center or doctor for treatment advice.</li> </ul>	
If on skin or clothing	<ul> <li>Take off contaminated clothing.</li> <li>Rinse skin immediately with plenty of water for 15-20 minutes.</li> <li>Call a poison control center or doctor for treatment advice.</li> </ul>	
Have the product container or label with you when calling a poison control center or doctor, or going for treatment.		
HOT LINE NUMBER For 24 Hour Medical Emergency Assistance (Human or Animal) or Chemical Emergency Assistance (Spill, Leak, Fire, or Accident) Call 1-800-888-8372		

#### **PRECAUTIONARY STATEMENTS**

Hazards to Humans and Domestic Animals

#### CAUTION

May be harmful if swallowed, absorbed through skin, or inhaled. Avoid breathing vapor. Avoid contact with skin, eyes, or clothing. Prolonged or frequently repeated skin contact may cause allergic reactions in some individuals. Wash thoroughly with soap and water after handling. Remove contaminated clothing and wash clothing before reuse.

#### **PRECAUTIONARY STATEMENTS (continued)**

#### **Personal Protective Equipment**

#### WPS Uses:

Applicators, mixers, loaders, and other handlers who handle this pesticide for any use covered by the Worker Protection Standard (40 CFR part 170) - in general, agricultural-plant uses are covered - must wear:

- Long-sleeved shirt and long pants
- Shoes plus socks

Follow manufacturer's instructions for cleaning/maintaining PPE. If no such instructions for washables exist, use detergent and hot water. Keep and wash PPE separately from other laundry.

#### **Engineering Control Statements**

When handlers use closed systems or enclosed cabs in a manner that meets the requirements listed in the Worker Protection Standard (WPS) for agricultural pesticides [40 CFR 170.240 (d)(4-6)], the handler PPE requirements may be reduced or modified as specified in the WPS.

**IMPORTANT:** When reduced PPE is worn because a closed system is being used, handlers must be provided with all of the PPE specified above for applicators and other handlers, and have such PPE immediately available for use in an emergency, such as a spill or equipment breakdown.

#### **User Safety Recommendations**

#### Users should:

- Wash hands before eating, drinking, chewing gum, using tobacco or using the toilet.
- Remove clothing immediately if pesticide gets inside. Then wash thoroughly and put on clean clothing.
- After handling this product immediately remove PPE, wash yourself thoroughly and change into clean clothing.

#### **Environmental Hazards**

This product has low solubility in water. At the limit of solubility, this product is not toxic to fish. However, at concentrations substantially above the level of water solubility, it may be toxic to fish. Do not apply directly to water, to areas where surface water is present, or to intertidal areas below the mean high water mark. Drift and runoff from treated areas may be hazardous to aquatic organisms in adjacent sites. Do not contaminate water when disposing of equipment wash water or rinsate.

NON-TARGET ORGANISM ADVISORY STATEMENT: This product is toxic to plants and may adversely impact the forage and habitat of non-target organisms, including pollinators, in areas adjacent to the treated site. Protect the forage and habitat of non-target organisms by following label directions intended to minimize spray drift.

#### CONDITIONS OF SALE AND LIMITATION OF WARRANTY AND LIABILITY

**NOTICE:** Read the entire Directions for Use and Conditions of Sale and Limitation of Warranty and Liability before buying or using this product. If the terms are not acceptable, return the product at once, unopened, and the purchase price will be refunded.

The Directions for Use of this product must be followed carefully. It is impossible to eliminate all risks inherently associated with the use of this product. Crop injury, ineffectiveness or other unintended consequences may result because of such factors as manner of use or application, weather or crop conditions, presence of other materials or other influencing factors in the use of the product, which are beyond the control of SYNGENTA CROP PROTECTION, LLC or Seller. To the extent permitted by applicable law, Buyer and User agree to hold SYNGENTA and Seller harmless for any claims relating to such factors.

SYNGENTA warrants that this product conforms to the chemical description on the label and is reasonably fit for the purposes stated in the Directions for Use, subject to the inherent risks referred to above, when used in accordance with directions under normal use conditions. To the extent permitted by applicable law: (1) this warranty does not extend to the use of the product contrary to label instructions or under conditions not reasonably foreseeable to or beyond the control of Seller or SYNGENTA, and, (2) Buyer and User assume the risk of any such use. To the extent permitted by applicable law, SYNGENTA MAKES NO WARRANTIES OF MERCHANTABILITY OR OF FITNESS FOR A PARTICULAR PURPOSE NOR ANY OTHER EXPRESS OR IMPLIED WARRANTY EXCEPT AS WARRANTED BY THIS LABEL.

To the extent permitted by applicable law, in no event shall SYNGENTA be liable for any incidental, consequential or special damages resulting from the use or handling of this product. TO THE EXTENT PERMITTED BY APPLICABLE LAW, THE EXCLUSIVE REMEDY OF THE USER OR BUYER, AND THE EXCLUSIVE LIABILITY OF SYNGENTA AND SELLER FOR ANY AND ALL CLAIMS, LOSSES, INJURIES OR DAMAGES (INCLUDING CLAIMS BASED ON BREACH OF WARRANTY, CONTRACT, NEGLIGENCE, TORT, STRICT LIABILITY OR OTHERWISE) RESULTING FROM THE USE OR HANDLING OF THIS PRODUCT, SHALL BE THE RETURN OF THE PURCHASE PRICE OF THE PRODUCT OR, AT THE ELECTION OF SYNGENTA OR SELLER, THE REPLACEMENT OF THE PRODUCT.

SYNGENTA and Seller offer this product, and Buyer and User accept it, subject to the foregoing Conditions of Sale and Limitation of Warranty and Liability, which may not be modified except by written agreement signed by a duly authorized representative of SYNGENTA.

#### **DIRECTIONS FOR USE**

It is a violation of Federal law to use this product in a manner inconsistent with its labeling.

Do not apply this product in a way that will contact workers or other persons, either directly or through drift. Only protected handlers may be in the area during application. For any requirements specific to your State or Tribe, consult the agency responsible for pesticide regulation.

#### AGRICULTURAL USE REQUIREMENTS

Use this product only in accordance with its labeling and with the Worker Protection Standard, 40 CFR Part 170. This Standard contains requirements for the protection of agricultural workers on farms, forests, nurseries, and greenhouses, and handlers of agricultural pesticides. It contains requirements for training, decontamination, notification, and emergency assistance. It also contains specific instructions and exceptions pertaining to the statements on this label about personal protective equipment (PPE) and restricted-entry interval. The requirements in this box only apply to uses of this product that are covered by the Worker Protection Standard.

**Do not enter or allow worker entry into treated areas during the restrictedentry interval (REI) of 12 hours.** Exception: If the product is soil-injected or soilincorporated, the Worker Protection Standard, under certain circumstances, allows workers to enter the treated area if there will be no contact with anything that has been treated.

PPE required for early entry to treated areas that is permitted under the Worker Protection Standard and that involves contact with anything that has been treated, such as plants, soil, or water is:

- Coveralls
- Chemical-resistant gloves such as butyl rubber >14 mils or natural rubber >14 mils or neoprene rubber >14 mils or nitrile rubber >14 mils
- Shoes plus socks

#### NON-AGRICULTURAL USE REQUIREMENTS

The requirements of this box apply to uses of this product that are **NOT** within the scope of the Worker Protection Standard for agricultural pesticides (40CFR part 170). The "WPS" applies when this product is used to produce agricultural plants on farms, forest or nurseries. Applicators and handlers should wear long-sleeved shirt, long pants, chemical resistant gloves, shoes with socks and protective eyewear. Thoroughly wash face and hands with soap and water after exposure and before eating or smoking. Launder exposed clothing before reuse. Do not allow reentry to treated areas until dust has settled and the turf grass or soil is dry.

#### **USE INFORMATION**

#### WHERE TO USE

Resolute 4FL is a selective preemergence herbicide that provides residual control of many grass and broadleaf weeds in:

- established turfgrasses (excluding golf course putting greens), lawns, and sod nurseries
- container, field-grown, and landscape ornamentals
- established perennial and wildflower plantings
- Christmas tree farms

#### HOW RESOLUTE 4FL WORKS

Resolute 4FL controls susceptible weeds by preventing growth and development of newly germinated weeds. Weed control is most effective when Resolute 4FL is activated by at least 0.5 inch of rainfall or irrigation or shallow incorporation (1-2 inches) before weed seeds germinate and within 14 days following application.

#### WEED RESISTANCE MANAGEMENT

PRODIAMINE GROUP 3 HERBI	IDE
--------------------------	-----

For resistance management, Resolute 4FL is a Group 3 herbicide. Any weed population may contain or develop plants naturally resistant to Resolute 4FL and other Group 3 herbicides. The resistant biotypes may dominate the weed population if these herbicides are used repeatedly in the same field. Appropriate resistance management strategies should be followed.

To delay herbicide resistance take one or more of the following steps:

- Rotate the use of Resolute 4FL or other Group 3 herbicides within a growing season sequence or among growing seasons with different herbicide groups that control the same weeds in a field.
- Use tank mixtures with herbicides from a different group if such use is permitted; where information on resistance in target weed species is available, use the less resistance-prone partner at a rate that will control the target weed(s) equally as well as the more resistance-prone partner. Consult your local extension service or certified crop advisor if you are unsure as to which active ingredient is currently less prone to resistance.
- Adopt an integrated weed-management program for herbicide use that includes scouting and uses historical information related to herbicide use and crop rotation, and that considers tillage (or other mechanical control methods), cultural (e.g., higher crop seeding rates; precision fertilizer application method and timing to favor the crop and not the weeds), biological (weed-competitive crops or varieties) and other management practices.

- Scout after herbicide application to monitor weed populations for early signs of resistance development. Indicators of possible herbicide resistance include: (1) failure to control a weed species normally controlled by the herbicide at the dose applied, especially if control is achieved on adjacent weeds; (2) a spreading patch of noncontrolled plants of a particular weed species; (3) surviving plants mixed with controlled individuals of the same species. If resistance is suspected, prevent weed seed production in the affected area by an alternative herbicide from a different group or by a mechanical method such as hoeing or tillage. Prevent movement of resistant weed seeds to other fields by cleaning harvesting and tillage equipment when moving between fields, and planting clean seed.
- If a weed pest population continues to progress after treatment with this product, discontinue use of this product, and switch to another management strategy or herbicide with a different mode of action, if available.
- Contact your local extension specialist or certified crop advisors for additional pesticide resistance-management and/or integrated weed-management recommendations for specific crops and weed biotypes.
- For further information or to report suspected resistance, contact Syngenta Crop Protection at 1-800-334-9481.

#### **USE PRECAUTIONS AND RESTRICTIONS**

- 1. Do not graze or feed livestock forage cut from areas treated with Resolute 4FL.
- 2. Follow all applicable directions, restrictions, and precautions on the labels of EPA-registered tank-mix partners.
- 3. Do not blend Resolute 4FL onto dry fertilizer or any other granular material.
- 4. **Chemigation:** Do not apply this product through any type of irrigation system unless instructed otherwise in this label.
- 5. Do not apply aerially.
- 6. Do not apply to golf course putting greens.

#### SPRAY DRIFT ADVISORIES

THE APPLICATOR IS RESPONSIBLE FOR AVOIDING OFF-SITE SPRAY DRIFT. BE AWARE OF NEARBY NON-TARGET SITES AND ENVIRONMENTAL CONDITIONS.

#### **IMPORTANCE OF DROPLET SIZE**

An effective way to reduce spray drift is to apply large droplets. Use the largest droplets that provide target pest control. While applying larger droplets will reduce spray drift, the potential for drift will be greater if applications are made improperly or under unfavorable environmental conditions.

#### **Controlling Droplet Size – Ground Boom**

- Volume Increasing the spray volume so that larger droplets are produced will reduce spray drift. Use the highest practical spray volume for the application. If a greater spray volume is needed, consider using a nozzle with a higher flow rate.
- Pressure Use the lowest spray pressure recommended for the nozzle to produce the target spray volume and droplet size.
- Spray Nozzle Use a spray nozzle that is designed for the intended application. Consider using nozzles designed to reduce drift.

#### **BOOM HEIGHT – Ground Boom**

For ground equipment, the boom should remain level with the crop and have minimal bounce.

#### SHIELDED SPRAYERS

Shielding the boom or individual nozzles can reduce spray drift. Consider using shielded sprayers. Verify that the shields are not interfering with the uniform deposition of the spray on the target area.

#### **TEMPERATURE AND HUMIDITY**

When making applications in hot and dry conditions, use larger droplets to reduce effects of evaporation.

#### **TEMPERATURE INVERSIONS**

Drift potential is high during a temperature inversion. Temperature inversions are characterized by increasing temperature with altitude and are common on nights with limited cloud cover and light to no wind. The presence of an inversion can be indicated by ground fog or by the movement of smoke from a ground source or an aircraft smoke generator. Smoke that layers and moves laterally in a concentrated cloud (under low wind conditions) indicates an inversion, while smoke that moves upward and rapidly dissipates indicates good vertical air mixing. Avoid applications during temperature inversions.

#### WIND

Drift potential generally increases with wind speed. AVOID APPLICATIONS DURING GUSTY WIND CONDITIONS.

Applicators need to be familiar with local wind patterns and terrain that could affect spray drift.

#### **Boomless Ground Applications:**

• Setting nozzles at the lowest effective height will help to reduce the potential for spray drift.

#### Handheld Technology Applications:

• Take precautions to minimize spray drift

#### MIXING AND APPLICATION PROCEDURES

#### **MIXING RESOLUTE 4FL ALONE**

Resolute 4FL must be mixed thoroughly in the spray tank to ensure uniform application. Follow these steps.

- 1. Fill the spray tank <sup>1</sup>/<sub>4</sub> full with clean water only.
- 2. Start agitation and check to ensure it is working properly.
- 3. For tank mixing instructions, refer to the section "Mixing Order for Tank Mixtures."
- 4. Maintain vigorous agitation in the spray tank before and during the application. This will ensure a well-mixed spray suspension. If Resolute 4FL was mixed with fertilizer in the spray tank, the fertilizer may aid resuspension of Resolute 4FL if agitation is disrupted. However, it is recommended that the entire tank be used before stopping agitation.
- 5. A spray colorant may be used with Resolute 4FL to mark areas as they are treated. This will improve application accuracy by minimizing swath skips and overlaps.
- 6. Thoroughly clean the sprayer after use by flushing the system with water containing a detergent.
- 7. Refer to the **Pesticide Disposal** section of this label for waste disposal. Do not allow spray suspension to dry in the tank.

#### TANK MIXING RESOLUTE 4FL

Resolute 4FL may be tank mixed with certain other EPA-registered herbicides to provide a broader spectrum of weed control or to control emerged weeds. Refer to the specific directions for use for tank-mix partners, and refer to the label(s) of the individual tankmix partner(s) for use rate, application timing, weeds controlled, and specific precautions and/or restrictions. Tank mixes are permitted only in states where the tank-mix partner(s) are registered for the application site and the turf and ornamental species listed. When using Resolute 4FL in a tank mixture with other pesticides, follow restrictions and precautions on the labels of the products used.

Before tank mixing pesticides, test compatibility by mixing the products in a small container first. See the **Compatibility Test** section.

#### **COMPATIBILITY TEST**

Before mixing Resolute 4FL with other pesticides in the spray tank, test for compatibility by mixing all components (carrier and pesticide products) in an appropriate container in proportionate quantities. For example, 1 qt would be 1/100 the volume of a 25 gal/A spray rate. At 1.0 lb/A, the Resolute 4FL rate would be proportional to 6 ml per quart. Add approximately 1 teaspoon to a quart of water. (See following table.)

#### Amount of Component to Add to One Quart of Spray Carrier (Assuming Carrier Volume of 25 gal/A)

	Rate Per		
Component Formulations	Acre	1,000 sq ft	Level Teaspoons
Resolute 4FL	21.0 oz	0.5 oz	1.0
Dry Tank-Mix Partners	1.0 lb	0.4 oz	1.5
Liquid Tank-Mix Partners	1.0 pt	0.4 oz	0.5

If components do not ball-up or form flakes, sludge, gels, oily films, or layers, then the mixture is compatible. Let the mixture stand for 15 minutes. Incompatibility will usually occur within 5 minutes after mixing. If components are not compatible, use a compatibility agent and rerun the test to determine if the mixture is suitable. If the components are still not compatible, do not tank mix.

#### MIXING ORDER FOR TANK MIXTURES

**Notes:** (1) When mixing Resolute 4FL with other components (carrier and partner pesticide products), allow products to completely dissolve between steps. (2) Maintain agitation throughout mixing and application of the mixture.

#### Add the products to the spray tank in the following order:

- 1. Add products packaged in water-soluble bags first. Agitate the tank mixture. Allow the water-soluble bags to completely dissolve and the products to disperse before adding any other tank-mix partners.
- 2. Then add water-dispersible granules (WDG or WG formulations) and wettable powders (WP formulations). Add wettable powders to the tank as agitation continues. Allow the product to disperse completely before other products are added.
- 3. Add spray adjuvants and spray markers. Read the adjuvant's label first and use only those adjuvants approved for application to turf and ornamentals.
- 4. Add Resolute 4FL, other flowable liquids (FL) or suspension concentrates (SC).
- 5. Add emulsifiable concentrates (EC) last.

#### APPLICATION

Apply Resolute 4FL in a minimum of 20 gal/A (0.5 gal/1,000 sq ft) of carrier (water and/or fluid fertilizer) using a calibrated, low-pressure sprayer with 50-mesh or coarser screens. A broadcast boom or handheld wand designed for herbicide or insecticide application will provide the best results. Select nozzle pressure and gallonage to provide complete coverage.

#### SPECIFIC USE DIRECTIONS

#### ESTABLISHED TURF

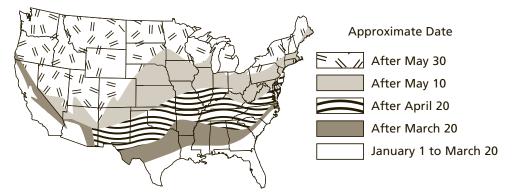
Resolute 4FL is a selective preemergence herbicide that, when properly applied, will control certain grass and broadleaf weeds in established turfgrasses including:

- Golf courses excluding putting greens
- Lawns
- Sod nurseries

The maximum amount of Resolute 4FL that may be applied per year is given for each turfgrass species in the **Annual Use Rates** section of this label.

For optimum weed control, Resolute 4FL should be activated by at least 0.5 inch of rainfall or irrigation before weed seeds germinate and within 14 days following application. See the map below for approximate crabgrass seed germination dates.

#### **Crabgrass Seed Germination Dates**



Use Precautions and Restrictions - Turfgrass: Golf Courses, Lawns, and Sod Nurseries

1. Do not apply Resolute 4FL to areas where dichondra, colonial bentgrass, velvet bentgrass or annual bluegrass (*Poa annua*) are desirable species.

- 2. Do not cut (harvest) treated sod before 90 days after application. To avoid turfgrass injury, do not apply to newly set sod until the sod has rooted and exposed edges have filled in.
- 3. To avoid turfgrass injury do not apply Resolute 4FL to turf stressed by conditions such as drought, low fertility, or pest damage.
- 4. Disturbing the herbicide barrier with cultural practices such as disking may result in reduced weed control.
- 5. Do not apply Resolute 4FL to golf course putting greens.
- 6. If you consistently mow creeping bentgrass at a height of less than 0.5 inch do not apply Resolute 4FL.

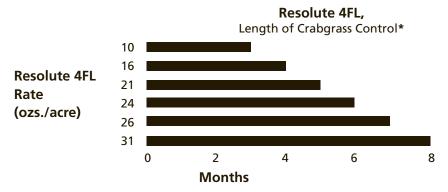
#### **Application Timing And Rate - Turfgrass**

Resolute 4FL may be applied as a single application or in sequential applications to control weeds germinating throughout the year. All applications must be made before target weeds germinate because **Resolute 4FL will not control weeds that have already emerged.** 

The amount of Resolute 4FL to apply depends upon:

- 1. the length of residual weed control desired (the higher the application rate, the longer the control),
- 2. the turf species,
- 3. the maximum amount which can be applied to the turf species per calendar year.

(See the next 2 tables.)



\*Length of control varies by region. This table is an average.

#### Annual Use Rates – Turfgrass

Resolute 4FL can be applied to the turfgrass species listed in the following table. **Restriction:** Do not apply more than the highest rate listed for each species in a calendar year.

Maximum Application Rate of Resolute 4FL Per Calendar Year by Turf Species		
Turf Species	Oz Product/A	Oz Product /1,000 sq ft
Bermudagrass <sup>2</sup> Bahiagrass Centipedegrass Kikuyugrass Seashore Paspalum St. Augustinegrass <sup>3</sup> Tall Fescue (including turf-type) Zoysiagrass	21-48 <sup>1</sup>	0.5-1.1
Buffalograss Kentucky Bluegrass Perennial Ryegrass	10-30 <sup>1</sup>	0.23-0.70
Fine Fescue	10-24 <sup>1</sup>	0.23-0.55
Creeping Bentgrass (0.5 inch or more in height <sup>4</sup> )	10-21 <sup>1</sup>	0.23-0.48

<sup>1</sup>Resolute 4FL may be applied more than once a year as long as the total amount applied is not greater than the maximum application rate for each turf species. All applications must be made before weed seeds germinate.

<sup>2</sup>May be used on newly sprigged or plugged bermudagrass at rates not to exceed 17 oz/A (0.39 oz/1,000 sq ft). Newly sprigged or plugged bermudagrass stolon rooting may be temporarily inhibited.

<sup>3</sup>Use an initial rate of 16-32 oz/A per application.

<sup>4</sup>To avoid grass injury, do not apply Resolute 4FL to creeping bentgrass mowed at less than 0.5 inch in height.

#### Weeds Controlled

When used as directed in this label, Resolute 4FL will control the following weeds:

Panicum, (Texas, Fall, Browntop) Pigweed Purslane, Common Pusley, Florida Rescuegrass <sup>4</sup> Shepherdspurse <sup>2</sup> Signalgrass, Broadleaf Speedwell, Persian Sprangletop Spurge, Prostrate Witchgrass
Spurge, Prostrate Witchgrass Woodsorrel, Yellow (from seed)

<sup>1</sup>In those areas where *Poa annua* is a winter annual, apply Resolute 4FL (see rate table) in August or September to established, non-overseeded turf before *Poa annua* seeds germinate. These timings are approximate. Consult State Extension Service for more specific timing for your area. Also see the section of this label *Poa annua* Control in Established Bermudagrass Overseeded with Perennial Ryegrass

- <sup>2</sup>To control this weed, apply Resolute 4FL in late summer, fall, or winter before weeds germinate.
- <sup>3</sup>Fall Applications for Spring Crabgrass Control in Cool-Season Grasses: In those areas where the ground freezes in the winter, Resolute 4FL can be applied in the fall at rates of 21-24 oz/A after soil temperatures fall below 50°F, but before the ground freezes. This application will control crabgrass the following spring.

<sup>4</sup>Suppression only.

<sup>5</sup>In many areas a single application of 21-48 oz/A of Resolute 4FL will control goosegrass. However, under heavy goosegrass pressure and/or an extended growing season, weed control will be most effective by making an initial application of 21-26 oz/A followed by a second application 60-90 days later. Note: Do not exceed the maximum rate for the turf species listed in the Maximum Application Rates Table.

#### When to Apply Resolute 4FL After Overseeding Turf

Injury to desirable seedlings is likely if Resolute 4FL is applied before the secondary roots of seedlings are in the second inch of soil, not thatch plus soil. To reduce the potential to injure overseeded turf, wait 60 days after seeding or until after the second mowing, whichever is longer, before applying Resolute 4FL.

#### When to Overseed After Application - All States\*

Resolute 4FL will inhibit the development of turfgrass species overseeded too soon after application. Follow rates and intervals in the table below for best overseeding/reseeding results.

Amount of Resolute 4FL	Interval (Months Before Overseeding)*		
Oz Product/A	North	Transition	South
16	4	4	4
21	5	4	4
24	6	5	5
26		6	6
31		7	7
36			9
42			10
48			12

\*Note: See exceptions for *Poa annua* Control in Established Bermudagrass Overseeded with Perennial Ryegrass below.

# *Poa annua* Control in Established Bermudagrass Overseeded with Perennial Ryegrass (Arizona, California, Nevada and Texas Only)

Use on golf courses (excluding golf course putting greens), lawns, and sod nurseries when overseeding with perennial rye grass. (Minimum seeding rate of 350 lb/A.)

Amount to Apply	When to Apply	Expected Control	Use Precautions and Restrictions
12-21 oz/A	6-8 weeks <b>before</b> rye- grass overseeding second application: 4-8 weeks after	1 application for 70% or greater control of <i>Poa</i> <i>annua</i>	1. Some seedling mortality and temporary reduction in root growth of new seedlings may occur.
	overseeding or when perennial ryegrass roots are in the second inch of soil	second application may enhance control	2. To reduce the potential for seedling mortality maintain a moist seed- bed with light, frequent irrigation.
			3. Make no more than 2 applications per year for this use, and do not exceed a total of 27 oz/A per year.
			<ol> <li>Do not make a second application if any injury to the ryegrass is observed after the first application.</li> </ol>
			5. Do not make a second application unless the product was first applied before overseeding.

#### How Much Resolute 4FL and When to Apply

# Control of *Poa annua* in Perennial Ryegrass Overseedings (Alabama, Louisiana, Georgia, Mississippi, North Carolina, South Carolina, and Tennessee Only)

Use on golf courses (excluding golf course putting greens) when overseeding with perennial rye grass only (minimum seeding rate of 350 lb/A.)

Amount to Apply	When to Apply	Expected Control	Use Precautions
12-21 oz/A	8-10 weeks <b>before</b> ryegrass overseeding	70% or greater	Some seedling mortality and temporary reduction in root growth of new seedlings may occur.
			To reduce the potential for seedling mortality maintain a moist seedbed with light, frequent irrigation.
			To maximize seedling establishment, use lower rate and/or the maximum time interval before overseeding. To maximize <i>Poa annua</i> control, use higher rate and shorter time interval before overseeding.

How Much Resolute 4FL and When to Apply

#### CONTAINER, FIELD-GROWN, AND LANDSCAPE ORNAMENTAL PLANTINGS (INCLUDING CHRISTMAS TREE FARMS)

#### Application, Timing, and Information

#### **Resolute 4FL:**

- 1. Will not control emerged weeds.
- 2. May be applied to newly-transplanted and established ornamentals as a broadcast or over-the-top spray.
- 3. Is most effective when applied to soil free of clods, weeds, and debris such as leaves and mulch.
- 4. Is most effective when the product is activated in the soil before weed seeds germinate and within 14 days after application.
- 5. Is activated when the treated area receives at least 0.5 inch of irrigation or rainfall, or shallow (1 to 2 inches) mechanical incorporation.

#### **Use Precautions**

#### To reduce injury potential:

- 1. Direct application of Resolute 4FL to rapidly growing tissue or buds may injure desirable plants. In the spring when buds are rapidly growing and expanding, over-thetop application of Resolute 4FL may injure new growth of desirable plants, however, these effects are temporary. To reduce the possibility of injury at this time, wait to apply Resolute 4FL over the top of newly emerged vegetation until it has hardened off, unless your experience indicates that the ornamental plant will not be injured by the over-the-top application.
- 2. After application immediately apply overhead irrigation to the foliage to wash Resolute 4FL from plant surfaces onto soil (watering the foliage of plants before application may improve the washing process).

Site	Application Instructions
Newly-Transplanted Container or Field Nursery Stock	<ol> <li>Delay application until soil has settled around transplants.</li> <li>Water transplants thoroughly before application.</li> <li>Apply after cuttings form roots and are established.</li> <li>To avoid inhibition of the tissue union, apply before budding/grafting or after buds/grafts have taken.</li> </ol>
Established Container, Field Nursery Stock, or Landscape Plants	<ol> <li>Apply at any time as a broadcast, over-the-top, or directed spray.</li> </ol>

#### **Ornamental and Christmas Tree Farms - Application Sites and Instructions**

Site	Application Instructions
Landscape (or Ornamental) Plantings	<ol> <li>Apply as a broadcast, over-the-top, or as a directed spray.</li> <li>Delay applications to newly transplanted ornamentals until soil has settled around transplants.</li> </ol>
Bare Ground Application for Container Placement	<ol> <li>Apply to soil (including mulch, gravel, wood chips, or other permeable base) upon which containerized ornamentals are placed.</li> <li>After Resolute 4FL is applied, perform shallow cultiva- tion or hand weeding only, to avoid disturbing the herbicide barrier.</li> </ol>
In Shadehouses and Uncovered Polyhouses	<ol> <li>After Resolute 4FL is applied, uncovered polyhouses must remain open for at least 7 days and ornamentals must receive 2 irrigations totaling at least <sup>1</sup>/2 inch of water before covering.</li> </ol>
Ornamental Bulbs and Perennial Wildflower Plantings	<ol> <li>Resolute 4FL may be applied to bulbs or perennial wildflower species listed in the section. Apply before or after bulbs emerge but before bulbs bloom and weeds emerge.</li> <li>In wildflowers, a postemergence herbicide labeled for wildflowers may be needed to control weeds that have already emerged.</li> </ol>

Amount to Apply (Broadcast)*	When to Apply	Comments/Instructions
21-48 oz/A	In fall or spring before weeds germinate or	1. Use the higher rate for longer control.
or	after weeds are removed.	<ol><li>Resolute 4FL may be applied more than once per year as</li></ol>
0.5-1.1 oz/1,000 sq ft		long as the total amount of product applied does not exceed 48 oz/A per year.

**\*NOTE:** For band application, calculate amount per acre:

Band width in inches

Row width in inches

x broadcast rate = amount to apply/acre of field

#### **Equivalent Measurements for Resolute 4FL**

oz/A	oz /1,000 sq ft	Approximate Equivalent – Tablespoons/1,000 sq ft
21	0.5	1.0
31	0.7	1.5
42	1.0	2.0
48	1.1	2.25

#### Tank Mixtures for Use on Container, Field Grown and Landscape Ornamentals

Resolute 4FL may be tank mixed with other registered herbicides listed on this label to provide a broader spectrum of weed control or to control emerged weeds. Tank mixes with Resolute 4FL are for use only in states where the tank-mix partner(s), application site and intended use pattern are registered.

Follow the label directions of the tank-mix partner(s) for application rates, timing, weeds controlled, tolerant ornamentals, and specific use precautions and/or restrictions. Before combining a tank-mix partner in the spray tank, test for compatibility as described on this label.

Product	Precautions/Instructions
Goal® (use on conifers only)	1. Mix with Resolute 4FL for postemergence control of certain broadleaf weeds including malva and filaree.
Gallery <sup>®</sup> , Princep <sup>®</sup> , Pennant Magnum <sup>®</sup>	1. See product labels for weed spectrum and toler- ant ornamentals.
Touchdown Pro®, Roundup® or other glyphosate-based products, Finale®	<ol> <li>These nonselective tank-mix herbicides control many emerged annual broadleaves and grasses.</li> <li>Take extreme care to prevent tank mixtures with these partner products from contacting the foli- age and stems of turfgrass, trees, shrubs, or other desirable vegetation because desirable vegetation may be severely injured or killed. Apply these tank mixtures as a directed spray and use a shield to prevent spray from contacting foliage of desir- able plants.</li> <li>Following instructions on the tank-mix partner's label, delay irrigation of the treated area to allow time for the herbicide to be absorbed by weed foliage.</li> </ol>

#### Tank-Mix Partners for Resolute 4FL on Ornamentals

#### **Tolerant Ornamental Species**

Resolute 4FL will not harm most trees, shrubs, vines and flowers. The species listed below in Table 1 are tolerant to Resolute 4FL. Resolute 4FL may be used for application, except in CA, to the species in Table 2. Resolute 4FL may be applied over the top of the listed species. The species that are not tolerant to Resolute 4FL when grown in containers are indicated.

When plants are under stress (such as heat, drought, or frost damage), some cultivars of listed plants may be sensitive to Resolute 4FL.

Scientific name	Common name
Abies spp.	Fir species** (Balsam, Fraser, Noble, etc.)
Acer palmatum	Japanese Maple
Acer platanoides	Norway Maple***
Acer saccharum	Sugar maple**
Achillea spp.	Yarrow: King Edward
Actinidia chinensis	Kiwi*
Agapanthus africanus	Lily-of-the-Nile (African Lily)
Agastache rupestris	Sunset Hyssop
Aquilegia spp.	Aquilegia: Red and Gold
Arctostaphylos densiflora	Vine Hill Manzanita
Arctotheca calendula	Cape Weed
Aristida stricta	Wiregrass
Artemisia spp.	Wormwood; Silver Mound, Castle
Aspidistra elatior	Cast-iron plant
Aucuba japonica	Japanese Aucuba
Begonia spp.	Fibrous Begonia: Hardy Grandis
Berberis gladwynensis	Barberry
Berberis julianae	Wintergreen Barberry
Berberis mentorensis	Mentor Barberry
Berberis thunbergii	Japanese Barberry
Berberis verruculosa	Warty Barberry
Brassica oleracea	Wild Cabbage
Buddleia spp.	Butterfly-Bush, Dwarf Blue; Royal Red
Buxus microphylla	Japanese Boxwood
Callistemon viminalis	Weeping Bottlebrush

#### Table 1. Tolerant Ornamental Species - All States

Scientific name	Common name
Calluna vulgaris	Scotch Heather
Carpobrotus edulis	Hottentot Fig (lce Plant)
Cassia artemisioides	Feathery Cassia
Ceanothus rigidus	Wild Lilac
Centaurea gymnocarpa	Dusty Miller
Chamaecyparis pisifera	False Cypress
Cleyera japonica	Cleyera
Citrus spp.	Citrus species*
Cornus alernifolia	Pogoda Dogwood
Cornus florida	Flowering Dogwood
Cornus stolonifera	American Dogwood
Cortaderia selloana	Pampas Grass
Cotoneaster apiculatus	Cranberry Cotoneaster
Cotoneaster buxifolius	Cotoneaster
Cotoneaster dammeri	Bearberry Cotoneaster
Cotoneaster glacophylla	Gray-leaf Cotoneaster
Cotoneaster microphyllus	Rockspray Cotoneaster
Crataegus spp.	Hawthorne
Cupressus sempervirens	Italian Cypress
Delosperma alba	White Trailing Ice Plant
Dendranthemum spp.	Chrysanthemum
Diascia intergerrima	Twinspur
Digitalis spp.	Foxglove
Dodonea viscosa	Hop Bush
Elaeagnus pungens	Silverberry
Euonymus fortunei	Wintercreeper
Euonymus japonica	Japanese Spindle Tree (Evergreen Euonymus)
Euonymus kiautschovicka	Spreading Euonymus
Euonymus macrophylla	Euonymus
Fatsia japonica	Japanese Aralia
Forsythia intermedia	Border Forsythia
Forsythia viridissima	Greenstem Forsythia
Gardenia jasminoides	Gardenia, Cape-Jasmine
Gladiolus spp.	Gladiolus species**
<i>Gypsophila</i> spp.	Baby's Breath
	continuec

Table 1. Tolerant Ornamental Species - All States (continued)

Scientific name	Common name
Hedera helix	English Ivy
Hemerocallis spp.	Daylily: Aztec Gold, Stella De Oro, Tender Love
Hibiscus	Rose of Sharon**
Hibiscus Rosa-sinensis	Chinese Hibiscus**
Hosta spp.	Hosta, Plantain Lily (Fragrant)
llex cornuta	Chinese Holly**
llex crenata	Japanese Holly
llex opaca	American Holly
llex pernyi	Holly
llex vomitoria	Yaupon Holly
Iris spp.	Iris species**
Jasminium nudiflorum	Winter Jasmine
Juniperus chinensis	Chinese Juniper
Juniperus conferta	Shore Juniper
Juniperus horizontalis	Creeping Juniper
Juglans spp.	Walnut*
Justicia brandegeana	Shrimp Plant
Lagerstromia indica	Crape Myrtle
Lantana spp.	Lantana
Leucanthemum maximum	Shasta Daisy
Ligustrum amurense	Amur Privet
Ligustrum japonicum	Japanese Privet
Ligustrum lucidum	Glossy Privet (Wax-Leaf)
Lilium spp.	Lily: Jazz
Liriope muscari	Big Blue Lillyturf
Liriope spicata	Liriope, Creeping
Lobelia erinus	Lobelia
Lonicera japonica	Japanese Honeysuckle
Lonicera tatarica	Tatarian Honeysuckle
Magnolia spp.	Magnolia species**
Maleophora luteola	Ice Plant
Malus spp.	Crabapple*
Nandina domestica	Heavenly Bamboo
Narcissus spp.	Narcissus species**
Nerium spp.	Oleander

Scientific name	Common name
Oenothera fruticosa	Narrow-leaf primrose
Oenothera pallid	Pale Evening Primrose
Olea europaea	Olive*
Ophiopogon japonicus	Mondo Grass**
Origanum libanoticum	Origanum*
Osteospermum fruticosum	Trailing African Daisy
Oxydendrum arboreum	Sourwood
Perovskia atriplicifolia	Russian Sage
Persea americana	Avocado*
Photinia fraseri	Frasier's Photinia (Redtip)
Picea spp.	Spruce species*** (Colorado Blue, Norway, etc.)
Pieris compacta	Andromeda
Pieris japonica	Lily-of-the-Valley Shrub
Pinus brutia	Calabrian Pine
Pinus canariensis	Canary Island Pine
Pinus elliottii	Slash Pine
Pinus halepensis	Aleppo Pine
Pinus nigra	Austrian Black Pine
Pinus palustrus	Longleaf Pine
Pinus radiata	Monterey Pine
Pinus strobus	Eastern White Pine
Pinus sylvestris	Scotch Pine
Pinus taeda	Loblolly Pine
Pinus thunbergiana	Japanese Black Pine
Pinus virginiana	Virginia Pine
Pistacia spp.	Pistachio*
Pittosporum rhombifolium	Queensland Pittosporum
Pittosporum tobira	Japanese Pittosporum
Podocarpus macrophyllus	Japanese Yew
Prunus laurocerasus	English Laurel
Prunus spp.	Almond, Apricot, Nectarine, Peach, Plum and Prune
Pseudotsuga menziesii	Douglas Fir***
Pyracantha coccinea	Firethorn Scarlet
Pyracantha fortuneana	Firethorn
Pyracantha koidzumii	Firethorn
Pyrus spp.	Bradford Pear spp.

Table 1. Tolerant Ornamental Species - All States (continued)

Scientific name	Common name
Quercus borealis	Northern Red Oak
Quercus rubra	Oak species
Raphiolepsis indica	Indian Hawthorne
Rhamnus smithii	Buckthorn
Rhododendron	'Coral Bells'
(including Azalea)	'Formosa'
	'Hino-crimson'
	'PJM'
	'Roseum Elegans'
Rosa banksiae	Lady Bank's Rose
Rosmarinus officinalis	Rosemary*
Rumohra adiantiformis	Leatherleaf Fern
Ruscus hypophyllum	Butcher's Broom
Salvia daghestanica	Sage*
Santolina virens	
Sedum spp.	Stonecrop
Spirea japonica	Spirea
Syzygium paniculatum	Japanese Boxcherry
Tagetes spp.	Marigold
Trachelospermum jasminoides	Star Jasmine
Taxus cuspidata	Japanese Yew
Taxus media	Yew
Thuja occidentalis	American Arborvitae
Trachelospermum asiatum	Star Jasmine
Tsuga canadensis	Canada Hemlock
<i>Tulipa</i> spp.	Tulip species
Viburnum japonicum	Japanese Viburnum
Viburnum lantana	Wayfaring Tree
Viburnum odoratissimum	Sweet Viburnum
Viburnum plicatum	Japanese Snowball
Viburnum rigidum	Canary Island Viburnum
Viburnum tinus	Laurustinus
Viburnum trilobium	Cranberry Bush
Viburnum wrightii	Leatherleaf Viburnum
Vinca major	Vinca

Scientific name	Common name
Vinca minor	Dwarf Periwinkle
Viola x wittrockiana	Pansy
Vitis spp.	Grape*
Weigela florida	Old Fashioned Weigela
Yucca aloifolia	Spanish Bayonet
Yucca filamentosa	Yucca, Adam's Needle
Zauschneria californica	California Fushia

\*Do not use on food producing trees, vines, or plants.

\*\*Not for use on container grown plants.

\*\*\*Use on landscape ornamentals only.

Scientific name	Common name
Abelia grandiflora	Abelia: Sherwood
Agapanthus orientalis	
Akebia quintata	Five-Leaf or Chocolate Vine
Allium cernuum	Lady's Leek, Nodding Onion
Anemone hybrida	Japanese Anemone
Aster spp.	Aster: Bonny Blue, Purple Dome
Aster X frikartii	
Athyrium filix-femina	Lady Fern; Fern Lady
Bergenia cordifolia	
Boltonia asteroides	Snowbank
Bougainvillea spp.	Bougainvillea
Callistemon citrinus	Crimson Bottlebrush
Campanula carpatica	Tussock Bellflower; (White Clips)
Campis X tagliabuana	Trumpet Creeper, Trumpet Flower; Madame Galen
Ceratostigma plumbaginoides	
Chrysanthemum nipponicum	
Coreopsis spp.	Coreopsis (Calliopsis): Early Sunrise, Moonbeam
Crocosmia spp.	Lucifer
Delosperma spp.	Cooperi Pink
Delphinium spp.	Larkspur; Blue Elf
Dianthus deltoides	Dianthus, Maiden Pinks 'Zing'

Table 2. Tolerant Ornamental Species/Varieties - All States Except C	Ά
--	---

Scientific name	Common name
Dianthus gratianopolitanus	Cheddar Pink
Echinacea purpurea	Coneflower, Purple; Magnus
Forsythia suspensa	Weeping Forsythia
Gaillardia spp.	Gaillardia, Blanket Flower: 'Goblin'
Gaura spp.	
Gentiana dahurica	Gentian
Geranium cinereum	Cranesbill
Helianthemum spp.	Sunrose
Heucherella spp.	Coral Bell; Bridget Bloom
Hibiscus spp.	Mallow; Disco Belle White
Hosta sieboldiana	Hosta, 'Searsucker'
Houttuynia cordata var. variegata	
Hydrangea macrophylla	Bigleaf Hydrangea
Inula ensifolia	
Iris ensata	Sword-Leaved Iris; Jodlesong
Iris siberica	Siberian Iris; Cabernet
Juniperus davurica	Parsoni
Lagerstromia indica x fauriei	Crape Myrtle; Tuscarora
Lantana montevidensis	Weeping Lantana
Lavender spp.	Lavender; Munstead
Leontopodium alpinum	Edelweiss
Ligustrum sinense	Chinese Privet; Variegata
Liriope muscari var. variegata	Liriope, Variegated
Lobelia cardinalis	Cardinal Flower, Indian Pink
Loropetalum chinense	Burgundy

# Table 2. Tolerant Ornamental Species/Varieties - All States Except CA (continued)

Scientific name	Common name
Lythrum spp.	Loosestrife; Modern Pink
Miscanthus sinensis	Yaku Jima**, Silberfeder**
Oenothera missourensis	Evening Primrose
Osmanthus heterophyllus	Osmanthus (False Holly): Gulf Tide
Paeonia suffruticosa	Tree Peony
Pennisetum setaceum	Fountain Grass (Dwarf)**
Physostegia virginiana	Dragonhead, False; Vivid
Quercus shumardii	Oak, Shumard's Red
Raphiolepsis umbellata	Yedda Hawthorne
Rhododendron	'Delaware Valley White'
(including Azalea)	'Flame Creeper'
	'Girard Crimson'
	'George L. Tabor'
	'Wakeiebisu'
	'White Gumpo'
Rudbeckia spp.	Black-Eyed Susan: Goldstrum
Saxifraga spp.	Saxifrage; Purple Dome
Scabiosa spp.	Pincushion Flower
Sedum cauticola	Stonecrop; Lidakense
Sedum dasyphyllum	Stonecrop
Sedum spurium	Stonecrop; Dragon's Blood
Spiraea bumalda	Spirea: Anthony Waterer
Syzygium paniculatum	Australian Brushcherry
Teucrium spp.	Germander
Thalictrum dipterocarpum	Meadow Rue
Viburnum suspensum	Arrowood Viburnum

\*\*Not for use on container grown plants.

#### NEW PLANTINGS, REPLANTING AND ROTATIONAL PLANTINGS

Nursery, landscape, or non-cropped land areas treated with Resolute 4FL should be rotated only to ornamental species listed on this label for 1 year following application unless the following test has shown species safety:

Before planting a species not listed on this label, it is recommended that several test strips of an indicator plant such as wheat, sorghum or corn be sown into the treated area. If the indicator plants germinate and grow normally to a height of 12 inches with normal root development, it is safe to plant.

In areas disturbed by new plantings or replanting of labeled species, it may be necessary to retreat exposed soil to maintain satisfactory weed control, but do not apply more than 48 oz/A per year.

#### **STORAGE AND DISPOSAL**

Do not contaminate water, food, or feed by storage or disposal.

#### **Pesticide Storage**

For minor spills, leaks, or other accidental contamination, follow all precautions indicated on this label and clean up immediately. Take special care to avoid contamination of equipment and facilities during clean up and disposal of wastes. In the event of a major spill, fire, or other emergency, call 1-800-888-8372, day or night.

#### Pesticide Disposal

Wastes resulting from the use of this product may be disposed of on site or at an approved waste disposal facility.

#### Container Handling [less than 5 gallons]

Non-refillable container. Do not reuse or refill this container. Offer for recycling if available. Triple rinse container (or equivalent) promptly after emptying. Triple rinse as follows: Empty the remaining contents into application equipment or mix tank and drain for 10 seconds after the flow begins to drip. Fill the container <sup>1/4</sup> full with water and recap. Shake for 10 seconds. Pour rinsate into application equipment or mix tank or store rinsate for later use and disposal. Drain for 10 seconds after the flow begins to drip. Repeat this procedure two more times. Then offer for recycling if available or puncture and dispose of container in a sanitary landfill, or by incineration, or, if allowed by state and local authorities, by burning. If burned, stay out of smoke.

#### Container Handling [Bulk/Mini-bulk]

Non-refillable container. Do not reuse or refill this container. Offer for recycling if available. Triple rinse container (or equivalent) promptly after emptying. Triple rinse as follows: Empty the remaining contents into application equipment or a mix tank. Fill the container <sup>1/4</sup> full with water. Replace and tighten closures. Tip container on its side and roll it back and forth, ensuring at least one complete revolution, for 30 seconds. Stand the container on its end and tip it back and forth several times. Turn the container over onto its other end and tip it back and forth several times. Empty the rinsate into application equipment or a mix tank or store rinsate for later use and disposal. Repeat this procedure two more times. Then offer for recycling if available or puncture and dispose of in a sanitary landfill, or by incineration, or, if allowed by state and local authorities, by burning. If burned, stay out of smoke.

#### Chemigation

Do not apply this product through any type of irrigation system unless instructed otherwise in this label.

 ${\sf Resolute}^{\circledast}, {\sf Pennant Magnum}^{\circledast}, {\sf Princep}^{\circledast}, {\sf and Touchdown}^{\circledast}$  are trademarks of a Syngenta Group Company

Finale® trademark of Bayer AG

Gallery® and Goal® trademarks of Dow AgroSciences LLC


Roundup<sup>®</sup> trademark of Monsanto Company

©2021 Syngenta

For non-emergency (e.g., current product information), call Syngenta Crop Protection at 1-800-334-9481.

Manufactured for: Syngenta Crop Protection, LLC P.O. Box 18300 Greensboro, North Carolina 27419-8300

SCP 1139B-L1C 0121 4134779



## PRODIAMINE GROUP 3 HERBICIDE Resolute<sup>®</sup> 4FL Herbicide

For selective preemergence control of grass and broadleaf weeds in:

- established turfgrasses (excluding golf course putting greens), lawns, and sod nurseries
- container, field-grown, and landscape ornamentals
- established perennial and wildflower plantings

Christmas tree farms

Active Ingredient:

Prodiamine*	40.7%
Other Ingredients:	59.3%
Total:	100.0%

\*CAS No. 29091-21-2

See additional precautionary statements and directions for use inside booklet.

#### AGRICULTURAL USE REQUIREMENTS

Use this product only in accordance with its labeling and with the Worker Protection Standard, 40 CFR Part 170. Refer to supplemental labeling under "Agricultural Use Requirements" in the Directions For Use section for information about this standard.

#### NON-AGRICULTURAL USE REQUIREMENTS

The requirements of this box apply to uses of this product that are **NOT** within the scope of the Worker Protection Standard for agricultural pesticides (40CFR part 170). The "WPS" applies when this product is used to produce agricultural plants on farms, forest or nurseries. Applicators and handlers should wear long-sleeved shirt, long pants, chemical resistant gloves, shoes with socks and protective eyewear. Thoroughly wash face and hands with soap and water after exposure and before eating or smoking. Launder exposed clothing before reuse. Do not allow reentry to treated areas until dust has settled and the turf grass or soil is dry.

Resolute 4FL contains 4 pounds active ingredient per gallon. EPA Reg. No. 100-1139 EPA Est. 70815-GA-002

Resolute<sup>®</sup> is a trademark of a Syngenta Group Company ©2021 Syngenta

Manufactured for: Syngenta Crop Protection, LLC P.O. Box 18300 Greensboro, North Carolina 27419-8300 SCP 1139B-L1C 0121 4134779

# 1 gallon Net Contents

#### KEEP OUT OF REACH OF CHILDREN CAUTION PRECAUTIONARY STATEMENTS

### Hazards to Humans and Domestic Animals

CAUTION

May be harmful if swallowed, absorbed through skin, or inhaled. Avoid breathing vapor. Avoid contact with skin, eyes, or clothing. Prolonged or frequently repeated skin contact may cause allergic reactions in some individuals. Wash thoroughly with soap and water after handling. Remove contaminated clothing and wash clothing before reuse.

#### FIRST AID

If swallowed: Call a poison control center or doctor immediately for treatment advice. Have person sip a glass of water if able to swallow. Do not induce vomiting unless told to do so by a poison control center or doctor. Do not give anything by mouth to an unconscious or convulsing person. If in eyes: Hold eye open and rinse slowly and gently with water for 15-20 minutes. Remove contact lenses, if present, after the first 5 minutes, then continue rinsing eye. Call a poison control center or doctor for treatment advice. If inhaled: Move person to fresh air. If person is not breathing, call 911 or an ambulance, then give artificial respiration, preferably mouth-to-mouth, if possible. Call a poison control center or doctor for treatment advice. If on skin or clothing: Take off contaminated clothing. Rinse skin immediately with plenty of water for 15-20 minutes. Call a poison control center or doctor for treatment advice.

Have the product container or label with you when calling a poison control center or doctor, or going for treatment. HOT LINE NUMBER: For 24 Hour Medical Emergency Assistance (Human or Animal) or Chemical Emergency Assistance (Spill, Leak, Fire, or Accident) Call 1-800-888-8372.

Environmental Hazards: This product has low solubility in water. At the limit of solubility, this product is not toxic to fish. However, at concentrations substantially above the level of water solubility, it may be toxic to fish. Do not apply directly to water, to areas where surface water is present, or to intertidal areas below the mean high water mark. Drift and runoff from treated areas may be hazardous to aquatic organisms in adjacent sites. Do not contaminate water when disposing of equipment wash water or rinsate. NON-TARGET ORGANISM ADVISORY STATEMENT: This product is toxic to plants and may adversely impact the forage and habitat of non-target organisms, including pollinators, in areas adjacent

to the treated site. Protect the forage and habitat of non-target organisms by following label directions intended to minimize spray drift.

#### STORAGE AND DISPOSAL

Do not contaminate water, food, or feed by storage or disposal.

Pesticide Storage: For minor spills, leaks, or other accidental contamination, follow all precautions indicated on this label and clean up immediately. Take special care to avoid contamination of equipment and facilities during clean up and disposal of wastes. In the event of a major spill, fire, or other emergency, call 1-800-888-8372, day or night.

**Pesticide Disposal:** Wastes resulting from the use of this product may be disposed of on site or at an approved waste disposal facility.

Container Handling: Non-refillable container. Do not reuse or refill this container. Offer for recycling if available. Triple rinse container (or equivalent) promptly after emptying. Triple rinse as follows: Empty the remaining contents into application equipment or mix tank and drain for 10 seconds after the flow begins to drip. Fill the container 1/4 full with water and recap. Shake for 10 seconds. Pour rinsate into application equipment or mix tank or store rinsate for later use and disposal. Drain for 10 seconds after the flow begins to drip. Repeat this procedure two more times. Then offer for recycling if available or puncture and dispose of container in a sanitary landfill, or by incineration, or, if allowed by state and local authorities, by burning. If burned, stay out of smoke.

**Chemigation**: Do not apply this product through any type of irrigation system unless instructed otherwise in this label.